THE NEUTRINO® SERIES

High Performance and SWaP MWIR Camera & Continuous Zoom Lens Solutions



A COOLED MWIR SOLUTION FOR YOUR APPLICATION

Made in the USA, and ITAR-free, the Neutrino high-performance and SWaP+C cooled mid-wavelength infrared (MWIR) OEM camera modules and continuous zoom (CZ) lenses provide an optimized imaging solution for missions demanding performance and reliability.

Offering size, weight, power, and cost optimized VGA, SXGA, and QXGA resolution camera modules with long-life and low-vibration linear coolers, common camera interfaces, and various continuous zoom lens combinations, Teledyne FLIR's Neutrino portfolio provides the best technical solution available. And with near off-the-shelf delivery, real price competitiveness and best-inclass product development support and reliability, the Neutrino portfolio is also the lowest risk solution. Teledyne FLIR also offers the industry-leading two-year warranty for Neutrino SWaP and IS series.




Image captured with Neutrino Ground ISR

MEET THE NEUTRINO FAMILY



Neutrino SWaP Series

HOT FPA SWAP+C Optimized MWIR Camera Modules

The Neutrino LC and newly-released Neutrino SX8 provide best-in-class MWIR imagery and data in a small, lightweight package. Based on Teledyne FLIR's High Operating Temperature (HOT) FPA technology, they are designed for ruggedized products requiring long life, low-power consumption, and quiet, low-vibration operation. Both are ideal for small gimbals and airframes, handheld devices, security cameras, targeting devices, and asset monitoring applications.

- VGA and SXGA formats in a SWaP envelope
- ITAR-free
- Low-power linear micro-cooler provides quick cool-down time
- Industry-leading two-year warranty



High Definition Resolution MWIR Camera Modules

With high resolution and fast frame rates, the Neutrino QX and SX12 are ideal for ground or airborne ISR, targeting, C-UAS, and wide area motion imagery (WAMI) applications. The Neutrino Performance series offers a range of FPA types and optical interface options.

- Flexible detector type, FPA window size, frame rate, and interface
- ITAR-free
- Mature infrared image processing architecture and robust SDK



Neutrino IS Series

HOT MWIR Camera Modules + Continuous Zoom (CZ) Lenses

Multiple affordable mid-wavelength infrared (MWIR) camera resolution and continuous zoom lens combinations can shave months and thousands of development dollars from camera lens integration projects. Not only does the Neutrino IS lower development risk and improve time-to-market, since each camera and lens are designed for each other, users also gain optimal performance not achievable when integrating cameras and lenses from multiple sources.

- VGA and SXGA formats in a SWaP envelope
- ITAR-free
- Factory-integrated Teledyne FLIR MWIR camera and CZ lens
- Industry-leading two-year warranty

Neutrino Ground ISR Series

MWIR Camera Module + Continuous Zoom (CZ) Lens

The Neutrino Ground ISR series provides turnkey solutions for integrators developing intelligence, surveillance, and reconnaissance (ISR) systems. The cameras combine Teledyne FLIR's world-class mid-wavelength infrared (MWIR) camera modules and continuous zoom (CZ) lenses with market-leading image processing and control electronics from InVeo Designs LLC. Each camera offers high-performance imaging, a reliable long-life linear cooler, and a low switching cost to upgrade existing systems. The factory-integrated and optimized MWIR imaging systems from a single source provide market-leading performance while reducing development risk, cost, and time to market.

- MWIR VGA (640x512) or SXGA (1280x1024) resolution
- ITAR-free
- Factory-integrated Teledyne FLIR MWIR camera and CZ lens



CORE TO INNOVATION



Neutrino SWaP Series

	Neutrino SX8	Neutrino LC	
Sensor Technology	HOT MWIR		
Sensor Size & Pixel Pitch	1280 x 1024, 8 µm pitch	640 x 512, 15 μm pitch	
Spectral Band	3.4 to ≥ 5.1 µm Standard	3.4 to ≥ 5.0 µm Standard	
Senstivity (NEdT)	<38mK,f/4, 50% well	30mK (25mK typical), f/4, 50% well	
Frame Rate Options	1 - 60 Hz,	configurable	
Time to Image	<5 min 23°C ambient (goal)	<4 min 23 °C ambient (goal)	
PHYSICAL ATTRIBUTES			
Size (L x W x H)	7.9 x 5.3 x 6.1 cm (3.1 x 2.1 x 2.4")	7.4 x 4.6 x 6.1 cm (2.9 x 1.8 x 2.4")	
f/number	f/4, f/3, and f/2.5	f/5.5 Standard, f/4, & f/2.5 options	
Cold Aperture Height	19.4 mm from FPA	19.4 mm from FPA (f/2.5, f/4) 19.7 mm from FPA (f/5.5)	
Weight	< 420 grams (<15 oz)	<380 grams (<13.4 oz)	
FPA CONTROL			
ROIC	ISC1601	ISC0403	
Direct Injections, Snapshot, Progressive	`	Yes	
Programmable Integration Time	Yes (.01ms -	16ms) at 60 Hz	
Well Capacity	2.6 x 10 ⁶ electrons 7 x 10 ⁶ electrons		
ROIC Modes	Free Run, Readout Priority, & Integration Priority		
External Sync	Master or Slave		
IMAGE PROCESSING & DISPLAY CONTROLS			
NTSC/PAL	N/A	Yes (accessory board required)	
Image Optimization/AGC	Linear, Histogram Equalization, DDE		
Invert/Revert	Yes		
Color Palettes/LUTs	Yes, RGB888 mode		
Symbology	Yes, RGB888 mode		
Continuous Zoom	Yes, up to 8x		
DIGITAL VIDEO			
Parallel (24-bit/16-bit/8-bit)	Yes		
Camera Link	Yes Yes (accessory board required)		
USB	`	Yes	
INTERFACING			
Primary Electrical Connector	80-pin SAMTEC, ST4-40-2.50-L-D-P-TR	80-pin Hirose, DF40C-80DS	
Input Power	+5.0 VDC Camera, +12 VDC Cryocooler	+3.3 VDC Camera, +12 VDC Cryocooler	
Power Dissipation	<12 W cooldown, <8 W steady state @ 23 °C	<8 W cooldown, <4 W steady state @ 23 °C	
Communication	UART (115.2K baud)	USB or UART (921.6k baud)	
Discrete I/O Control	Yes, Three available	One Discrete, custom configurable at factory	
User Configurability via SDK & GUI	Yes Yes		
ENVIRONMENTAL			
Operating Temperature Range	-40 °C to +71 °C (-40 °F to +160 °F)		
Non-Operating Temperature Range	-57 °C to +80 °C (-70.6 °F to +176 °F) -54 °C to +80 °C (-65 °F to +176 °F)		
Operational Altitude	~12 km (40,000 ft)		
Humidity	Non-condensing between 5% – 95%		
Vibration	5.8 grms, 3-axis, 1 hr each		
Shock (goal)	Lateral 190 Grms @ .55 ms Vertical 320 Grms @ .55 ms Axial 550 Grms @ .8 ms		





Neutrino Performance Series

	Neutrino QX	Neutrino SX12	
Sensor Technology	MWIR	MWIR	
Sensor Size & Pixel Pitch	2048 x 1536, 10 μm pitch	1280 x 1024, 12 µm pitch	
Spectral Band	3.4 to ≥ 5.0 µm Standard	3.4 to ≥ 5.0 µm Standard, CO2 notch available	
Senstivity (NEdT)	<30 mk, f/4, 50% well	<25 mk, f/4, 50% well	
Frame Rate Options	60 Hz (1080P), >30 Hz (QXGA)	120 Hz (720P), >60 Hz (SXGA)	
Time to Image	<7 min @ 22	°C ambient	
PHYSICAL ATTRIBUTES			
Size (L x W x H)	13.4 x 7.0 x 10.3 cm (5.26 x 2.76 x 4.05")	12.0 x 7.0 x 10.3 cm (4.732x 2.76 x 4.05")	
f/number	f/2, custom available	f/2.5, f/4, and f/5	
Cold Aperture Height	38.1 mm from FPA	25.0 mm from FPA	
Weight	1.97 kg (4.34 lb)		
FPA CONTROL			
ROIC	ISC1901	ISC1308	
Direct Injections, Snapshot, Progressive	Direct Injection, Snapshot	Direct Injection, Snapshot, Integrate While Read	
Programmable Integration Time	Yes (.01-	-16 ms)	
Well Capacity	3 x 10 ⁶ electrons	>11 x 10 ⁶ electrons	
ROIC Modes	Free Run, Readout Priority, & Integration Priority		
External Sync	Free run, external sync with readout or integration priority		
IMAGE PROCESSING & DISPLAY CONTROLS			
NTSC/PAL	N/A		
Image Optimization/AGC	Yes		
Invert/Revert	Yes		
Color Palettes/LUTs	N/A		
Symbology	N/A		
Continuous Zoom	N/A		
DIGITAL VIDEO			
Parallel (24-bit/16-bit/8-bit)	No		
Camera Link	Yes (base or medium)		
USB	No No		
INTERFACING			
Primary Electrical Connector	40-pin 9	Samtec	
Input Power	5 VDC Camera, 28	3 VDC Cryocooler	
Power Dissipation	<20 W Ste	ady State	
Communication	RS-422, selecta	able BAUD rate	
Discrete I/O Control	No		
User Configurability via SDK & GUI	Ye	28	
ENVIRONMENTAL			
Operating Temperature Range	-40 °C to +71 °C (-40 °F to +160 °F)		
Non-Operating Temperature Range	-54 °C to +80 °C (-65 °F to +176 °F)		
Operational Altitude	12,190 m (40,000 ft)		
Humidity	Non-condensing between 5% – 95%		
Vibration	3.4 grms, 3-axis, 1 hr each		
Shock (goal)	20 G Shock Pulse W/11 ms Half Sine		

CHALLENGES WITH MWIR INTEGRATION

TIME TO MARKET

The typical project timeline for a system integrator to develop a MWIR imaging platform averages 12 to 28 months when buying and integrating third party commercial-off-the-shelf (COTS) components. It can require even longer for programs where developers need to design to specific customer requirements, such as with traditional government contract programs.

MULTIPLE COMPLEX SUBSYSTEMS

An MWIR imaging system consists of multiple subsystems. The optics collect and focus the MWIR energy onto the detector. Zoom optics provide the field of view or optical magnification to the camera. The detector includes a focal plane array (FPA), readout integrated circuit (ROIC), and integrated detector cooler assembly (IDCA). Imaging electronics control the FPA, cooler and create an image. A development team has to consider multiple variables, including pixel size, frame rate, vacuum packaging, and much more.

MULTIPLE COMPONENT PROVIDERS

Development teams are challenged when acquiring and integrating subsystems from two or more providers. Reduced system performance and reliability are likely when integrating "standalone" components due to compatibility tradeoffs. This can also lead to efficiency loss and added complexity in the system development process, procurement, manufacturing, and eventual system support.

together and factory-integrated

BOLD PERFORMANCE AND INTEGRATION SUPPORT

SWAP+C OPTIMIZED SENSOR ENGINE

SWaP+C optimized design saves space, weight, and power, resulting in operational and cost benefits and the ability to integrate into smaller spaces.

- T2SL HOT FPA provides superb MWIR imagery
- Tight optics-to-camera tolerances minimize optics size and mass
- Best-in-class power consumption

RELIABLE LINEAR COOLER

Designed from the ground up for optimum performance and reliability minimize cost of ownership and maximize operational uptime.

- Increased reliability and lowvibration
- 2x faster time to image
- Reduce user fatigue and operate for longer periods
- Comprehensive product documentation

MARKET LEADING THERMAL OPTICS

Integrated SWaP optimized lens provides instant clear imaging able to withstand every rugged environment.

- Smooth continuous zoom
- Precision aligned camera and lens with a collimator and sophisticated test equipment
- Highly qualified Teledyne FLIR Technical Services team available to support integration

and production lead times

ADVANTAGES OF MWIR INTEGRATION WITH TELEDYNE FLIR

Budget: Expansive COTS portfolio of MWIR camera modules and CZ lenses reduce cost SWaP: Camera module, lenses, **Risk:** Worldwide leading supplier The provides design, testing, manufacturing, and CZ optics optimized for Teledyne and technical/product support to size, weight, and power reduce risk Solution للمللم **Schedule:** Integrated camera module **Performance:** Uncompromised and lens solutions shorten development performance with assemblies designed



THE AFFORDABLE TOTAL PACKAGE REVOLUTIONIZING MWIR IMAGING

Teledyne FLIR is the first integrated solutions provider capable of supplying high-performance MWIR camera modules and continuous zoom optic assemblies. Teledyne FLIR accelerates time to market for MWIR imaging platform developers with vertically integrated, size-weight-and-power (SWaP)-optimized camera modules and zoom optics. When developers can work with a single solutions provider to produce all of the subsystems necessary for a complete platform—including the IR detector, zoom optics, electronics and packaging—the results are shorter design cycles, streamlined procurement, increased reliability, and reduced end-item lead time.



8

BOUNDLESS VERSATILITY WITH INTEGRATED SOLUTIONS








	Neutrino LC CZ 19-290	Neutrino LC CZF 25-250	Neutrino LC CZ 27-275	Neutrino LC CZ 15-300
Resolution	640 x 512, (15 µm pitch) HOT MWIR			
f/number	f/5.5	f/5.5	f/5.5	f/4.0
Description	Straight	Folded	Straight	Straight
HFOV	1.9° to 27.4°	2.2° to 21.7°	2.0° to 20.4°	1.8° to 35.5°
Focal Length	19 to 290 mm	25 to 250 mm	27 to 275 mm	15 to 300 mm
Size	15.6 x 7.88 x 10.0 cm (6.20 x 3.09 x 3.94 in)	11.4 x 7.1 x 12.1 cm (4.5 x 2.8 x 4.7 in)	14.94 x 6.84 x 7.29 cm (5.88 × 2.69 × 2.87 in)	19.25 x 9.91 x 10.59 cm (7.58 x 3.90 x 4.17 in)
Weight	749 grams (1.65 lb)	741 grams (1.63 lb)	595 grams (1.31 lb)	1324 grams (2.92 lb)
Volume	1237 cm ³ (76 in ³)	920 cm³ (56 in³)	745 cm ³ (45.4 in ³)	2020 cm ³ (123 in ³)

Save time and money with Teledyne FLIR's integrated MWIR cooled camera module and continuous zoom lens solutions. The Neutrino IS models are cost-effective, swap-optimized, reliable, and can erase weeks of precision engineering getting you to market faster than ever. FLIR engineered specific zoom lens and camera combinations to guarantee simplified opto-mechanical integration and user interface while providing smooth continuous zoom with a common and simplified user interface in a variety of FOV options. These solutions are fully athermalized over a wide operating temperature range and are autofocus capable.

- Optimized SWaP, usability, and image performance in demanding environments
- Tight optics-to-camera tolerances minimize optics size and mass
- Simplified and common electrical interface and software controls
- Fewer connectors, cables, and software SDKs to manage
- Precision aligned camera and lens for optimized co-boresight performance









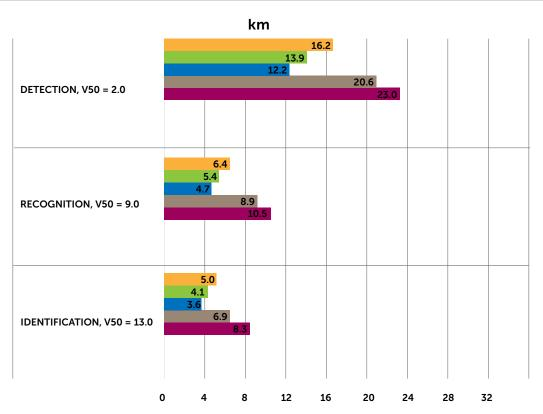
	Neutrino LC CZF 25-375	Neutrino LC CZF 30-600	Neutrino SX8 CZF 30-300	Neutrino SX8 CZ 15-300
Resolution	640 x 512, (15 µm pitch) HOT MWIR		1280 x 1024, (8 µm pitch) HOT MWIR	
f/number	f/5.5	f/5.5	f/3.0	f/4.0
Description	Folded	Folded	Folded	Straight
HFOV	1.5° to 21.9°	0.9° to 18.2°	1.96° to 19.37°	1.9° to 37.6°
Focal Length	25 to 375 mm	30 to 600 mm	30 to 300 mm	15 to 300 mm
Size	15.42 x 8.53 x 12.65 cm (6.07 x 3.36 x 4.98 in)	16.89 x 13.21 x 14.99 cm (6.65 x 5.20 x 5.90 in)	17 x 13.5 x 19 cm (6.69 x 5.31 x 7.48 in)	19.25 x 9.91 x 9.96 cm (7.58 x 3.90 3.92 in)
Weight	1140 grams (2.51 lb)	1980 grams (4.37 lb)	1770 grams (3.90 lb)	1337 grams (2.95 lb)
Volume	1663 cm ³ (102 in ³)	3344 cm ³ (204 in ³)	4361 cm ³ (266 in ³)	1900 cm ³ (116 in ³)



Neutrino SX8 - CZF 30-300

The detection, recognition, and identification (DRI) probabilities are

The detection, recognition, and identification (DRI) probabilities are modeled using the industry-standard NV-IPM passive sensor modeling tool. The NV-IPM model results are for the NFOV zoom position with a target dimension of 3.1 m and temperature of 4.0K. V50 is the range at which there is a 50% probability of achieving the task.



10

MORE GROUND COVERAGE THAN EVER BEFORE



The Neutrino Ground ISR series provides turnkey solutions for integrators developing intelligence, surveillance, and reconnaissance (ISR) systems. The cameras combine Teledyne FLIR's world-class mid-wavelength infrared (MWIR) camera modules and continuous zoom (CZ) lenses with market-leading image processing and control electronics from InVeo Designs LLC. Each camera offers high-performance imaging, a reliable long-life linear cooler, and a low switching cost to upgrade existing systems. The factory-integrated and optimized MWIR imaging systems from a single source provide market-leading performance while reducing development risk, cost, and time to market.

They incorporate multiple focal plane array (FPA) resolutions and CZ lens options, all with the same industry standard image processing and interface electronics, allowing for differing detection recognition and identification (DRI) requirements and affordability. With three configurations today and several more coming soon, the ITAR-free cameras provide the imaging performance required for short-, mid-, and long-range ISR, perimeter surveillance, border surveillance, and counter-UAS (CUAS) applications.

All Neutrino Ground ISR cameras are upgradable in 2024 to run Teledyne FLIR's Al detection, tracking, and classification models and image signal processing (ISP) libraries for super-resolution, turbulence mitigation, contrast enhancement, and more.

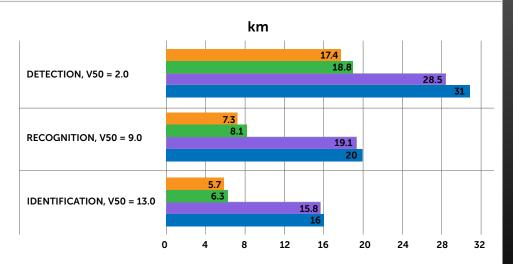
OT 1		COLUMN TO SERVICE AND ADDRESS OF THE PARTY O	THE SECURE AND ADDRESS OF THE PARTY OF THE P	COMMENT DESCRIPTION OF THE PERSON NAMED IN
Overview	LC - ISR 20-420	SX8 – ISR 15-300	SX8 – ISR 35-700	SX12 - ISR 1200
Size (L x W x H)	Length: 20.3 cm (8") Lens Diameter: 8.9 cm (3.5")	Length: 20.3 cm (8") Lens Diameter: 9.65 cm (3.8")	Length: 47.5 cm (18.70") Lens Diameter: 21.72 cm (8.55")	Length: 63.75 cm (25.1") Lens Diameter: 29 cm (11.4")
Weight	1.2 kg (2.65 lb)	1.5 kg (3.31 lb)	8.55 kg (18.85 lb)	14.51 kg (32 lb)
Spectral Band	3.4 to 5.1 µm Standard	3.4 to 5.1 µm Standard	3.4 to 5.1 µm Standard	3.4 to 5.0 µm
Resolution	640 x 512 Pixels	1280 × 1024 Pixels	1280 × 1024 Pixels	1280 x 1024 Pixels
Pixel Pitch	15 µm	8 µm	8 µm	12 µm
Lens Specifications				
Lens Type	21x Continuous Zoom Maintain Focus Through Zoom	20x Continuous Zoom Maintain Focus Through Zoom	20x Continuous Zoom Maintain Focus Through Zoom	10x Continuous Zoom Maintain Focus Through Zoom
Focal Length	20-420 mm, HFOV 27.50° to 1.30°	15-300 mm, HFOV 39.1° to 2.0°	35-700 mm, HFOV 16.65° to 0.84°	120-1200 mm, HFOV 7.2° to 0.72°
Zoom and Focus Controls		Motorized, Zoom to Specified A	ngle, Preset FOV (Infinity Focus)	
F-number	f/5.5	f/4.0	f/4.0	f/5.0
Focus	Motorized, F	ocus to Specified Distance, Focus to	Infinity, Commanded / Continuou	s Autofocus
Shutter		Integrated Shutter for 1-Poin	t Flat Field Correction (FFC)	
Connections & Communications				
Communication		RS-422 UART COM,	up to 921,600 Baud	
Dual Simultaneous Outputs	Camera Link (Ba	se) Output (14-bit NUC Corrected at	Full Frame Format): 30 Hz, Optional	Gigabit Ethernet
	Display Output Options (10-bit (14 optional) fully processed video) NTSC PAL	Display Output Options (10-bit (14 of 720p60 HD-SDI (SMPTE) 1080p30 HD-SDI (SMPTE)	optional) fully processed video)	
Electrical & Mechanical				
Input Power	12.5VDC a@ 0.7A nominal, 1.1A peak at cooldown 24VDC @0.8A nominal, 2.2A peak at cooldown, 23 °C			24VDC @0.8A nominal. 2.2A peak at cooldown, 23 °C
Environmental & Approvals				
Operating Temperature Range	-40 °C to +71 °C (-40 °F to 160 °F) -30 °C to +70 °C (-22 °F to 158 °			-30 °C to +70 °C (-22 °F to 158 °F)
Storage Temperature Range	-57 °C to +80 °C (-65 °F to 176 °F) -50 °C to +85 °C (-58 °F to 18			-50 °C to +85 °C (-58 °F to 185 °F)
Imaging & Optical				
Sensor Material		HOT MWIR		InSb
Cooler	Teledyne FLIR FL-100 Linear Stirling			Cobham Carleton LC1062 Linear Stirling
Cooler MTTF	Up to 27,000 Hours U			Up to 25,000 Hours
FPA Full Frame Rate	30 Hz			
Boresight Drift Through Zoom	<0.15 mm 9 Pixels (0.10 mm) + plus alignment tolerance of 10 Pixels			alignment
Min to Max Zoom Time		<2 Seconds		4 Seconds
Non Uniformity Correction [NUC]	Factory Calibrations: Two point (gain/offset) One-point update (optimize Defective / noisy pixel detec 8 Op Modes with 2 NUC tat	ition bles each		

Neutrino SX8 - ISR 15-300

Neutrino LC - ISR 20-420

Neutrino SX8 - ISR 35-700 Neutrino SX12 - ISR 1200

The detection, recognition, and identification (DRI) probabilities are modeled using the industry-standard NV-IPM passive sensor modeling tool. The NV-IPM model results are for the NFOV zoom position with a target dimension of 3.1 m and temperature of 4.0K. V50 is the range at which there is a 50% probability of achieving the task.



ACCESSORIES



Neutrino LC USB VPC Kit (421-0061-01)

The USB Video Power Connector (VPC) kit turns the Neutrino LC camera into a webcam. Power, digital video, and comm are all via USB2. The kit includes a USB-A to USB-C cable.



Neutrino LC USB/Analog VPC Kit (421-0062-01)

The USB VPC kit with an additional custom 6-foot cable with a BNC pigtail provides an additional analog video signal (NTSC-compliant).



Neutrino LC Camera Link Accessory (250-0609-00)

The Camera Link accessory converts CMOS video signal into a Camera-Link-compliant output via SDR-26 receptacle. Communication and power are provided via a standard USB-3 micro-B.



Neutrino LC Utility Kit (421-0074-00)

Provides all output options on a single PCB. Includes a wire harness to the cooler interface. The accessory board converts video signal into a Camera-Link-compliant output via a SDR-26 receptacle.



Neutrino LC Demonstration Lens (322-0487-00)

A 22 mm fixed focal length, f/5.5 lens provides a 25° horizontal field of view (HFOV). Includes a mechanical housing for the lens and allows for focus capability via keyed lens barrel and threaded barrel/housing.



Neutrino SX8 Utility Kit 1 (421-0085-00)

The Utility Kit provides Camera link and HDMI video output to a single development electronics board. The kit includes a wire harness for camera and cooler power. Communication and power to the Neutrino SX8 camera electronics is provided via a USB driver to a virtual COM port. External sync input/output signals are provided with standard MCX connectors. A header connector is provided for RS-422 lens control. Lens control cable not included.



Neutrino SX8 Utility Kit 2 (421-0093-00)

The Utility Kit provides Camera link and HDMI video output to a single development electronics board. The kit includes a wire harness for camera and cooler power. Communication and power to the Neutrino SX8 camera electronics is provided via a USB driver to a virtual COM port. External sync input/output signals are provided with standard MCX connectors. A molex picoblade 6-pin connector is provided for RS-422 lens control. Lens control cable not included. Fits NIS SX8 30-300mm CZF.



Neutrino SX8 Demonstration Lens (2402-300)

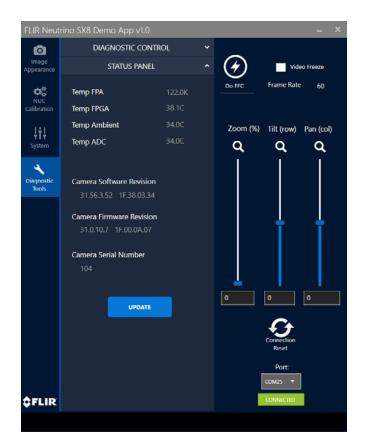
A 30 mm fixed focal length, f/2.5 lens provides a 32° HFOV. Includes a mechanical housing for the lens and allows for focus capability via keyed lens barrel and threaded barrel/housing.



NEUTRINO SOFTWARE GUI

The Neutrino Demo Application or graphical user interface (GUI) allows developers to quickly start streaming video from the Neutrino LC or the Neutrino SX8. The GUI provides access to functions available within the SDK and uses a x64 Windows 10 program. It connects to the camera module via an accessory board and provides access to a number of image appearance, NUC calibration, and system settings to help with development. Example interfaces include and are not limited to CMOS and HDMI video mode, LVDS/Camera Link, NUC threshold, NUC gain, image stats controls, and FFC controls.

The interface also provides access to a wide range of diagnostic features such as diagnostic control and the status panel useful for quick troubleshooting. It can load and save configuration files to and from the Neutrino camera module.





INTEGRATION SUPPORT

Highly qualified Teledyne FLIR Technical Services team is available to support integration. Various schematic and BOM references are available upon request.

Please visit www.flir.com/neutrino to connect with a representative.

14 15



About Teledyne FLIR

Teledyne FLIR designs, develops, manufactures, markets, and distributes technologies that enhance perception and awareness. We bring innovative sensing solutions into daily life through our thermal imaging, visible-light imaging, video analytics, measurement and diagnostic, and advanced threat detection systems.

Teledyne FLIR offers a diversified portfolio that serves a number of applications in government & defense, industrial, and commercial markets. Our products help first responders and military personnel protect and save lives, promote efficiency within the trades, and innovate consumer-facing technologies. Teledyne FLIR strives to strengthen public safety and well-being, increase energy and time efficiency, and contribute to healthy and intelligent communities.

SANTA BARBARATeledyne FLIR LLC
6769 Hollister Ave.
Goleta, CA 93117

EUROPE Teledyne FLIR LLC Luxemburgstraat 2 2321 Meer Belgium



Equipment described herein is subject to US export regulations and may require a license prior to export. Diversion contrary to US law is prohibited. Imagery for illustration purposes only. Specifications are subject to change without notice.

©2024 Teledyne FLIR LLC, Inc.

Approved for public release. Teledyne FLIR Approved [FLIRGTC-SBA-001]

All rights reserved. 06/20/2024